

www.theweaverspick.com www.mallikerta.fi

© mallikerta

Wool rug with Snowflower threading Finished size 104 x 202 cm

Fall Flower 3795

The Warp 8/4 Linen rug warp, tex 210x4, black

(Linvarp 8/4) 1 kg = approx. 1200 m,

Garnhuset i Kinna

width 114,8 cm Warp

the sett 2,5 ends/cm

number of warp ends 287 + 4

amount of warp yarn needed 245 g /1 m

1 per dent in a 25-dent reed (metric) Reed

Structure Overshot

AMOUNT OF WEFT YARN NEEDED

Muhku Thick Wool Yarn, 1 kg = approx. 390 m, Lankava 11 orange 2,96 kg 8/4 Linen rug warp, 100 % linen, tex 210x4, 1 kg = approx. 1 200 m (Linvarp 8/4), Garnhuset i Kinna

black 490 g

WEAVING INSTRUCTIONS

At the beginning and end, weave a 3 cm hem allowance with 8/4 Linen rug yarn and 12 cm hem by alternating 2 picks of Muhku wool yarn doubled and 1 pick of 8/4 Linen warp. Weave the rug according to the treadling instructions with double Muhku Thick Wool yarn for the pattern weft and 8/4 Linen rug warp for plain weave weft. The woven length of the rug is 2.32 m, includes the hems.

FINISHING

Tie the warp threads using tight square knots. Shorten the threads and sew the hem by hand using a strong thread. You can use both sides of the rug as the right side.



A good idea The different pattern in the middle of the rug is the same as on the ends of the rug, but it is woven higher by repeating the same pattern pick several times. Try this idea on other overshot rugs too!

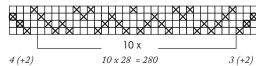
Weave with

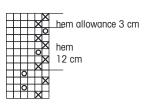
× = Linen rug warp yarn, black

• Muhku wool yarn double

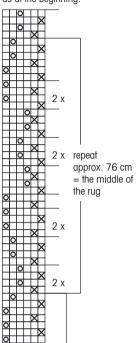
* Star the pattern with left plain weave treadle.

Thread two outmost warp ends doubled.





Repeat approx. 63 cm as at the beginning



approx. 63 cm (1 repeat

= approx 12,5 cm)

hem allowance

12 cm

3 cm